## LSEL6330S

# 6.3 cu. ft. Electric Slide-in Range

- EasyClean®
- 2 Dual Elements (UltraHeat™)
- Slide-in Design
- 6.3 cu ft. Large Capacity

COLOR AVAILABILITY







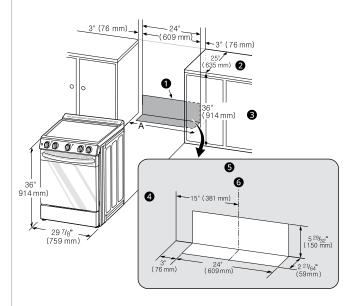


COLOR AVAILABILITY		
LSEL6330S – Stainless Steel		
CAPACITY		
Oven Capacity	6.3 cu. ft.	
OVEN FEATURES		
Convection System	No	
Oven Cooking Modes	Warm, Bake, Broil, EasyClean®	
Infrared Heating™ System	No	
Air Sous Vide	No	
Built-in Air Fry	No	
Temperature Probe	No	
Oven Racks	2 Standard	
Number of Rack Positions	7	
Broil Element	2,600W	
Bake Element	2,300W	
EasyClean®	Yes	
Self Clean	No	
GoCook Smart Oven Light	No	
Door Lock	No	
Automatic Safety Shut-Off	No	
COOKTOP FEATURES		
Cooktop Type	Radiant	
Number of Elements	4	
Element Size / Wattage		
Left Front	Dual 9" / 6" - 3,200W / 1,400W (UltraHeat™)	
Left Rear	6" / 1,200W	
Center	_	
Right Front	Dual 9" / 6" - 3,200W / 1,400W (UltraHeat <sup>™</sup> )	
Right Rear	6" / 1,200W	
Hot Surface LED Indicator	Yes	
CONTROLS		
Cooktop Control Type	Front Knobs	
Oven Control Type	Front Knob	
Display	No	
Language	English	

Kitchen Timer	No	
Timed Cook	No	
Clock	No	
Temperature Unit of Measure	°F	
Cooking Complete Reminder Volume	No	
Oven Control Lock	No	
CONVENIENCE		
Storage Drawer	No	
ADA Compliant	Yes	
Sabbath Mode	No	
SMART FEATURES		
Wi-Fi Enabled	No	
ThinQ <sup>®</sup> Technology	No	
SmartDiagnosis™	No	
NFC Tag On	No	
FINISHES AND APPEARANC	E	
Fingerprint & Smudge Resistant Exterior	No	
Cooktop Finish	Black Ceramic Glass w/Gray Pattern	
Handle / Knobs	Stainless Steel Appearance	
Oven Door Feature	WideView <sup>™</sup> Window	
TECHNICAL SPECS		
Required Power Supply	120/208-240 V, 60 Hz, 3-Wire or 4-Wire	
Minimum Circuit Rating	40 Amp	
g	40 Allip	
kW Rating at 208V	8.6 kW	
	<u>'</u>	
kW Rating at 208V	8.6 kW	
kW Rating at 208V kW Rating at 240V	8.6 kW 11.4 kW	
kW Rating at 208V kW Rating at 240V Power Cord	8.6 kW 11.4 kW Not Included 4-Wire (14-50R)	

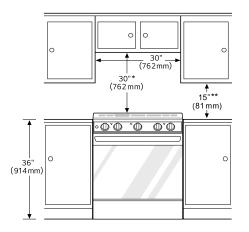
INCLUDED ACCESSORIES		
2 Standard Racks, Rear Filler Kit, Anti-tip Kit		
OPTIONAL ACCESSORIES		
Slide-in Range Filler Kit (Side Gaps)	LSFL301S	
DIMENSIONS / CLEARANCES / WEIGHTS		
Product Dimensions (W x H x D w/Handle)	29 <b>7/8</b> " x 37 <b>1/4</b> " x 29 <b>7/<sub>32</sub></b> "	
Product Height to Cooking Surface	36"	
Cutout Dimensions (W x H x D)	30" x 36" x 25"	
Carton Dimensions (W x H x D)	32 1/2" x 44" x 30 1/2"	
Approx. Weight (Carton)	162 lbs.	
LIMITED WARRANTY		
Parts and Labor	1 Year	

#### **DIMENSIONS / CLEARANCES**



#### **DIMENSIONS / CLEARANCES**

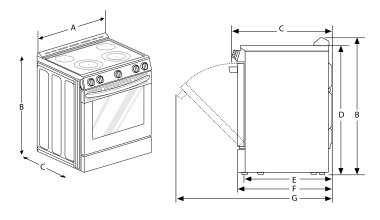
Α	Cabinet Opening – 30" (762 mm)	
1	Acceptable electrical outlet area	
2	Normal counter top depth	
3	Counter top height	
4	Cabinet	
5	Wall	
6	Center	



#### MINIMUM DIMENSIONS

- \*30" (76.2 cm) minimum clearance between the top of the cooking surface and the bottom of an unprotected wood or metal cabinet; or 24" (60.9 cm) minimum when bottom of wood or metal cabinet is protected by not less than 1/4" (6.4 cm) flame retardant millboard covered with not less than no. 28 MSG sheet steel, 0.015" (0.381 mm) stainless steel, 0.024" (0.610 mm) aluminum or 0.020" (0.508 mm) copper.
- \*\*15" (38.1 cm) minimum between countertop and adjacent cabinet bottom.

### **DIMENSIONS / CLEARANCES**



DIMENSIONS / CLEARANCES		
Α	Width	29 <b>7</b> / <b>8</b> " (758.8 mm)
В	Height	37 <b>1/4</b> " (946 mm)
С	Depth (Includes Door Handle)	29 <b>7</b> / <b>32</b> " (742 mm)
D	Height (Excludes Vent Trim)	36" (914 mm)
E	Depth (Includes only the product body that is loaded into the cabinet. Excludes door and handles)	24 <b>25/<sub>32</sub></b> " (628.4 mm)
F	Depth (Excludes Door Handle)	26 <b>27</b> / <b>32</b> " (682 mm)
G	Depth when door is fully opened	48 <b>5</b> / <b>8</b> " (1235.9 mm)